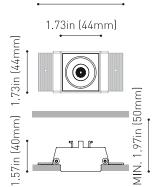




DIMENSIONS

3.82in (97mm)



	PRODUCT					
Name	BLACK FOSTER TRI 1 UL SPOT 4000K NMG					
Reference	U3181112NMG					
Color	Matt black-Metallized gold					
Category	CEILING RECESSED					
	LIGHT SOURCE					
Туре	LED					
Gross luminous flux	Depending on Mounting Accessories Lm					
Color temperature	4000 K					
Chromatic stability	MacAdam Step 3					
Color Rendering Index	CRI>90					
Power	Depending on Mounting Accessories W					
Current	Depending on Mounting Accessories mA					
LED lifespan	L90B10>102.000h					
Lighting efficiency Delivered luminous flux Light beam angle	90% 0 Lm 19° LIGHTING FIXTURE ELECTRICAL DATA					
Driver	Requires remote driver					
Power values of the system	W					
Frequency	Depending on Mounting Accessories					
Dimming	Depending on Mounting Accessories					
	OTHER DATA					
IC Rated	Yes					
Environmental location	DAMP					
Recess measurements	1.97 x 1.97 50 x 50					
Weight	0.21 lb 94 gr					
Packaged weight	0.31 lb 141 gr					
Packaging dimensions	7.60x4.25x2.08 in 193x108x53 mm					







Black Foster is our lineal recessed luminaire with "The invisible black" effect, also available in a trimless version. Hiding the source of light, Black Foster stands out for its visual comfort and its elegance.

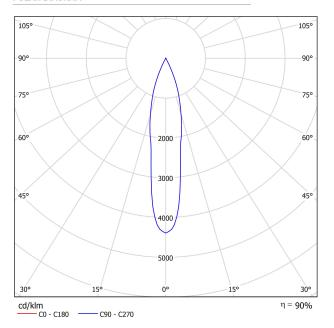
Aluminium - Acrylonitrile Butadiene Styrene - Polycarbonate

Materials

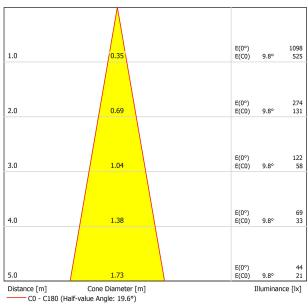




POLAR DIAGRAM



CONICAL DIAGRAM



UGR

Glare Evaluation According to UGR												
ρ Ceiling		70	70	50	50	30	70	70	50	50	30	
ρ Walls		50	30	50	30	30	50	30	50	30	30	
ρ Floor		20	20	20	20	20	20	20	20	20	20	
Room Size X Y		Viewing direction at right angles to lamp axis					Viewing direction parallel to lamp axis					
2Н	2H 3H 4H 6H 8H 12H	-2.5 1.4 3.8 5.6 6.8 8.1	-1.9 2.0 4.4 6.1 7.3 8.6	-2.3 1.7 4.1 5.9 7.1 8.5	-1.7 2.2 4.6 6.3 7.6 8.9	-1.5 2.4 4.9 6.6 7.8 9.2	-2.5 1.4 3.8 5.6 6.8 8.1	-1.9 2.0 4.4 6.1 7.3 8.6	-2.3 1.7 4.1 5.9 7.1 8.5	-1.7 2.2 4.6 6.3 7.6 8.9	-1.5 2.4 4.9 6.6 7.8 9.2	
4Н	2H 3H 4H 6H 8H 12H	-0.9 2.9 5.3 7.2 8.6 10.0	-0.3 3.4 5.7 7.6 8.9 10.3	-0.6 3.2 5.7 7.6 9.0 10.4	-0.1 3.7 6.1 7.9 9.2 10.7	0.2 4.0 6.4 8.3 9.6 11.1	-0.9 2.9 5.3 7.2 8.6 10.0	-0.3 3.4 5.7 7.6 8.9 10.3	-0.6 3.2 5.7 7.6 9.0 10.4	-0.1 3.7 6.1 7.9 9.2 10.7	0.2 4.0 6.4 8.3 9.6 11.1	
8H	4H 6H 8H 12H	6.0 8.2 9.8 11.5	6.3 8.5 10.0 11.6	6.5 8.7 10.3 12.0	6.7 8.9 10.5 12.1	7.1 9.3 10.9 12.6	6.0 8.2 9.8 11.5	6.3 8.5 10.0 11.6	6.5 8.7 10.3 12.0	6.7 8.9 10.5 12.1	7.1 9.3 10.9 12.6	
12H	4H 6H 8H	6.3 8.6 10.3	6.5 8.8 10.5	6.7 9.1 10.8	6.9 9.2 10.9	7.3 9.7 11.4	6.3 8.6 10.3	6.5 8.8 10.5	6.7 9.1 10.8	6.9 9.2 10.9	7.3 9.7 11.4	
Variation of t	he observe	r position	for the lun	ninaire dist	ances S							
S = 1. S = 1. S = 2.	5H	+0.1 / -0.2 +0.3 / -0.3 +0.6 / -0.5				+0.1 / -0.2 +0.3 / -0.3 +0.6 / -0.5						
Standard Correc Summa	tion											
Corrected Gla	re Indices	referring t	o 250lm T	otal Lumin	ous Flux							

GUÍA DE INSTALACIÓN



https://youtu.be/SVWNEfbIfVY

