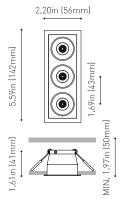




DIMENSIONS



	PRODUCT				
Name	BLACK FOSTER REC 3 UL FLOOD 2700K NMG				
Reference	U3193010NMG				
Color	Matt black-Metallized gold				
Category	CEILING RECESSED				
	LIGHT SOURCE				
Туре	LED				
Gross luminous flux	Depending on Mounting Accessories Lm				
Color temperature	2700 K				
Chromatic stability	MacAdam Step 3				
Color Rendering Index	CRI>90				
Power	Depending on Mounting Accessories W				
Current	Depending on Mounting Accessories mA				
LED lifespan	L90B10>102.000h				
Lighting efficiency	LIGHTING FIXTURE PHOTOMETRIC DATA 92%				
Light beam angle	38°				
Driver	LIGHTING FIXTURE ELECTRICAL DATA Requires remote driver				
Power values of the system	W				
Dimming	Depending on Mounting Accessories				
	OTHER DATA				
Environmental location	DAMP				
Weight	0.45 lb 205 gr				
Packaged weight	0.61 lb 275 gr				
Packaging dimensions	6.97x4.09x2.17 in 177x104x55 mm				
Units per package	1				
Materials	Aluminium / Acrylonitrile Butadiene Styrene				



AWARDS



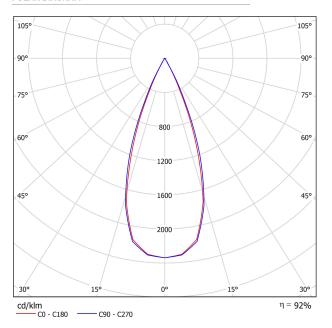


Black Foster is the product that transfers the claimed effect "The Invisible Black" to a recessed-isolated lineal luminary; also available in trimless version. If we take a closer view to the recessed model, its bezel is so thin than when lighted up, it is unperceived; offering an aesthetic of "visual trimless". Black Foster stands out for its refinement, its visual comfort and for almost completely hide the source of light from the human eye range.

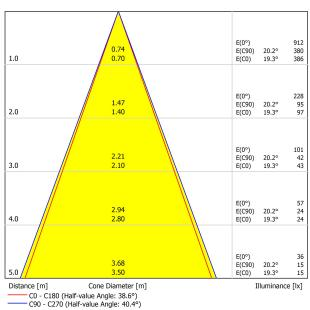




POLAR DIAGRAM



CONICAL DIAGRAM



UGR

Ceiling		70	70	50	50	30	70	70	50	50	30
Walls		50	30	50	30	30	50	30	50	30	30
Floor		20	20	20	20	20	20	20	20	20	20
Room S X	Size Y	Viewing direction at right angles to lamp axis					Viewing direction parallel to lamp axis				
2H	2H 3H 4H 6H 8H 12H	-13.1 -8.1 -5.1 -1.7 0.1 2.0	-12.4 -7.5 -4.5 -1.2 0.6 2.5	-12.8 -7.8 -4.8 -1.4 0.4 2.4	-12.2 -7.3 -4.3 -0.9 0.9 2.8	-12.1 -7.1 -4.0 -0.6 1.2 3.1	-13.2 -7.2 -3.8 -0.2 1.6 3.5	-12.5 -6.6 -3.3 0.3 2.1 4.0	-12.9 -6.9 -3.5 0.1 1.9 3.9	-12.3 -6.4 -3.0 0.5 2.3 4.3	-12. -6.2 -2.8 0.8 2.6 4.6
4H	2H 3H 4H 6H 8H 12H	-11.4 -6.3 -3.3 0.2 2.0 4.0	-10.9 -5.9 -2.9 0.5 2.3 4.3	-11.1 -6.0 -2.9 0.6 2.4 4.5	-10.6 -5.6 -2.6 0.9 2.7 4.7	-10.4 -5.3 -2.2 1.3 3.1 5.1	-11.5 -5.6 -2.3 1.4 3.3 5.4	-10.9 -5.2 -1.9 1.8 3.6 5.6	-11.2 -5.3 -1.9 1.8 3.8 5.8	-10.7 -4.9 -1.5 2.1 4.0 6.0	-10. -4.5 -1.2 2.5 4.4 6.5
8H	4H 6H 8H 12H	-2.0 1.6 3.6 5.7	-1.7 1.8 3.7 5.9	-1.6 2.0 4.0 6.2	-1.4 2.2 4.2 6.3	-1.0 2.7 4.7 6.8	-1.3 2.6 4.6 6.9	-1.0 2.8 4.8 7.0	-0.9 3.0 5.1 7.4	-0.6 3.2 5.3 7.5	-0.3 3.7 5.7 8.0
12H	4H 6H 8H	-1.5 2.1 4.2	-1.2 2.3 4.3	-1.1 2.6 4.7	-0.8 2.8 4.8	-0.4 3.2 5.3	-0.9 3.0 5.1	-0.7 3.1 5.3	-0.5 3.4 5.6	-0.3 3.6 5.7	0.1 4.1 6.2
ariation of t	he observe	r position	for the lun	ninaire dist	ances S						
S = 1.0H S = 1.5H S = 2.0H +1.4 / -0 +2.4 / -0).5		+1.3 / -0.4 +2.7 / -0.7 +4.2 / -0.9						
Standard Correct Summa	tion and	referring to 390lm Total Luminous Flux									

