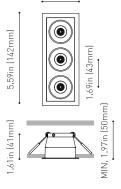
# BLACK FOSTER





## DIMENSIONS

2.20in (56mm)



Name
Reference
Color
Category
Туре
Gross luminous flux
Color temperature
Chromatic stability
Chromatic stability Color Rendering Index
Color Rendering Index

Lighting efficiency
Light beam angle

Driver	
Power values of the system	
Dimming	

Environmental location
Weight
Packaged weight
Packaging dimensions
Units per package
Materials

PRODUCT	
BLACK FOSTER REC 3 UL SPOT 2700K N	
U3193110N	
Matt black	
CEILING RECESSED	

## LIGHT SOURCE

LED
Depending on Mounting Accessories Lm
2700 K
MacAdam Step 3
CRI>90
Depending on Mounting Accessories W
Depending on Mounting Accessories mA

LIGHTING FIXTURE | PHOTOMETRIC DATA

90%	
19°	

LIGHTING FIXTURE | ELECTRICAL DATA

Requires remote driver
W
Depending on Mounting Accessories

### OTHER DATA

DAMP	
0.45 lb   205 gr	
0.61 lb   275 gr	
6.97x4.09x2.17 in   177x104x55 m	m

1

Aluminium / Acrylonitrile Butadiene Styrene



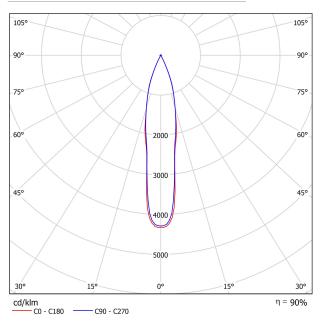


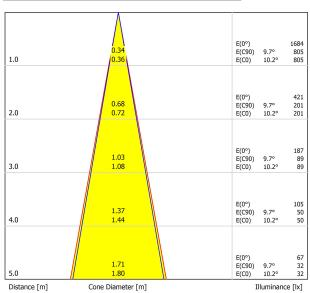
Black Foster is the product that transfers the claimed effect " The Invisible Black" to a recessed-isolated lineal luminary; also available in trimless version. If we take a closer view to the recessed model, its bezel is so thin than when lighted up, it is unperceived; offering an aesthetic of "visual trimless". Black Foster stands out for its refinement, its visual comfort and for almost completely hide the source of light from the human eye range.





### POLAR DIAGRAM





C0 - C180 (Half-value Angle: 20.4°) C90 - C270 (Half-value Angle: 19.4°)

CONICAL DIAGRAM

UGR

Ceiling		70	70	50	50	30	70	70	50	50	30
Walls		50	30	50	30	30	50	30	50	30	30
Floor		20	20	20	20	20	20	20	20	20	20
Room Size X Y		Viewing direction at right angles to lamp axis				Viewing direction parallel to lamp axis					
2H	2H 3H 4H 6H 8H	3.7 7.3 9.1 11.3 12.5	4.4 7.9 9.7 11.8 13.0	4.0 7.6 9.5 11.6 12.8	4.6 8.1 10.0 12.1 13.3	4.8 8.4 10.3 12.4 13.6	3.8 7.4 9.3 11.3 12.6	4.5 8.0 9.9 11.8 13.1	4.1 7.6 9.6 11.6 12.9	4.7 8.2 10.1 12.1 13.4	4.9 8.4 10.4 12.4 13.7
4H	12H 2H 3H 4H 6H 8H	13.8 4.8 8.6 10.6 12.9 14.2	14.3 5.4 9.1 11.1 13.3 14.6	14.2 5.1 8.9 11.0 13.3 14.7	14.6 5.6 9.4 11.4 13.6 14.9	15.0 5.9 9.7 11.7 14.0 15.3	13.9 4.8 8.6 10.8 12.9 14.3	14.4 5.4 9.1 11.2 13.3 14.7	14.3 5.1 9.0 11.1 13.3 14.7	14.8 5.7 9.4 11.5 13.7 15.0	15.: 5.9 9.7 11.9 14.0 15.4
8H	12H 4H 6H 8H 12H	15.7 11.5 14.0 15.5 17.2	16.0 11.8 14.3 15.7 17.3	16.1 11.9 14.5 16.0 17.6	16.4 12.2 14.7 16.2 17.8	16.8 12.6 15.1 16.6 18.3	15.8 11.6 14.0 15.6 17.3	16.1 11.9 14.3 15.8 17.4	16.2 12.0 14.5 16.0 17.7	16.5 12.3 14.7 16.2 17.9	16.9 12.7 15.7 16.7 18.4
12H	4H 6H 8H	11.7 14.4 16.0	12.0 14.6 16.1	12.1 14.8 16.4	12.4 15.0 16.6	12.8 15.5 17.1	11.8 14.4 16.0	12.1 14.6 16.2	12.2 14.8 16.5	12.5 15.0 16.7	12.9 15.9 17.3
ariation of th	ne observe	r position	for the lun	ninaire dist	ances S						
				+0.2 / -0.2 +0.3 / -0.3 +0.5 / -0.6							
Standard table Correction Summand											

5Year