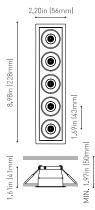




DIMENSIONS



	FRODUCT						
Name	BLACK FOSTER REC 5 UL SPOT 3000K N						
Reference	U3194111N						
Color	Matt black						
Category	CEILING RECESSED						
	LIGHT SOURCE						
Туре	LED						
Gross luminous flux	Depending on Mounting Accessories Lm						
Color temperature	3000 K						
Chromatic stability	MacAdam Step 3						
Color Rendering Index	CRI>90						
Power	Depending on Mounting Accessories W						
Current	Depending on Mounting Accessories mA						
LED lifespan	L90B10>102.000h						
Lighting efficiency	LIGHTING FIXTURE PHOTOMETRIC DATA						
Light beam angle	19°						
	LIGHTING FIXTURE ELECTRICAL DATA						
Driver	Requires remote driver						
Power values of the system	W						
Dimming	Depending on Mounting Accessories						
	OTHER DATA						
Environmental location	DAMP						
Weight	0.75 lb 340 gr						
Packaged weight	0.96 lb 435 gr						
Packaging dimensions	10.35x4.09x2.17 in 263x104x55 mm						
Units per package	1						
Materials	Aluminium / Acrylonitrile Butadiene Styrene						
Triatoriato							

PRODUCT

AWARDS



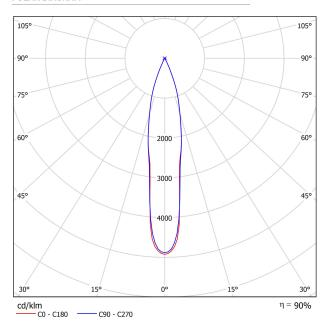


Black Foster is the product that transfers the claimed effect "The Invisible Black" to a recessed-isolated lineal luminary; also available in trimless version. If we take a closer view to the recessed model, its bezel is so thin than when lighted up, it is unperceived; offering an aesthetic of "visual trimless". Black Foster stands out for its refinement, its visual comfort and for almost completely hide the source of light from the human eye range.

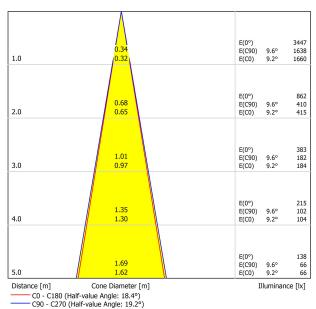




POLAR DIAGRAM



CONICAL DIAGRAM



UGR

	70									
- 1		70	50	50	30	70	70	50	50	30
	50	30	50	30	30	50	30	50	30	30
	20	20	20	20	20	20	20	20	20	20
re Y	Viewing direction at right angles to lamp axis				Viewing direction parallel to lamp axis					
2H 3H 4H 6H 8H 12H	0.8 4.3 6.3 8.5 9.6	1.5 4.9 6.8 9.0 10.1	1.0 4.6 6.6 8.8 10.0	1.7 5.1 7.1 9.3 10.4	1.9 5.4 7.3 9.6 10.7	1.6 5.5 7.4 9.7 10.9	2.3 6.2 8.0 10.2 11.4	1.9 5.8 7.7 10.0 11.2	2.5 6.4 8.2 10.5 11.7	2.7 6.6 8.5 10.8 12.0 13.4
2H 3H 4H 6H 8H	2.2 5.9 8.0 10.3 11.5	2.7 6.4 8.4 10.6 11.8	2.5 6.2 8.3 10.7 11.9	3.0 6.7 8.7 11.0 12.2	3.3 7.0 9.1 11.4 12.6	2.7 6.8 8.8 11.2 12.6	3.3 7.2 9.2 11.6 12.9	3.0 7.1 9.2 11.6 13.0	3.6 7.5 9.5 11.9 13.2	3.8 7.9 9.9 12.3 13.6 15.2
4H 6H 8H 12H	8.9 11.4 12.8 14.5	9.3 11.6 13.0 14.6	9.4 11.8 13.3 14.9	9.6 12.1 13.5 15.1	10.0 12.5 13.9 15.6	9.6 12.2 13.7 15.5	9.9 12.4 13.9 15.6	10.0 12.6 14.2 15.9	10.2 12.8 14.3 16.1	10.6 13.3 14.8 16.6
4H 6H 8H	9.2 11.8 13.3	9.5 12.0 13.5	9.6 12.2 13.8	9.9 12.4 13.9	10.3 12.9 14.4	9.7 12.5 14.1	10.0 12.6 14.3	10.2 12.9 14.6	10.4 13.1 14.7	10.8 13.6 15.2
observer	r position	for the lun	ninaire dist	ances S						
1 1 1	+0.2 / -0.1 +0.3 / -0.3 +0.5 / -0.5				+0.2 / -0.1 +0.3 / -0.3 +0.5 / -0.5					
able on d										
	2H 3H 4H 6H 8H 12H 2H 3H 4H 12H 4H 8H 12H 4H 6H 8H 10 8 10 8	2H 0.8 3H 4.3 4H 6.3 6H 8.5 8H 9.6 12H 11.0 2H 2.2 3H 5.9 4H 8.0 6H 10.3 8H 11.5 12H 13.0 4H 8.9 6H 11.4 8H 12.8 12H 14.5 4H 9.2 6H 11.8 8H 13.3 0bserver position	2H 0.8 1.5 3H 4.3 4.9 4H 6.3 6.8 6H 8.5 9.0 8H 9.6 10.1 12H 11.0 11.5 2H 2.2 2.7 3H 5.9 6.4 4H 8.0 8.4 6H 10.3 10.6 8H 11.5 11.8 12H 13.0 13.2 4H 8.9 9.3 6H 11.4 11.6 8H 12.8 13.0 12H 14.5 14.6 4H 9.2 9.5 6H 11.8 12.0 50 6H 11.8 12.0 50 6H 11.8 12.0 50 6H 11.8 13.0 51 6H 11.8 13.0 51 70 70 70 70 70 70 70 70 70 70 70 70 70	To lamp ax 2H 0.8 1.5 1.0 3H 4.3 4.9 4.6 4H 6.3 6.8 6.6 6H 8.5 9.0 8.8 8H 9.6 10.1 10.0 12H 11.0 11.5 11.4 2H 2.2 2.7 2.5 3H 5.9 6.4 6.2 4H 8.0 8.4 8.3 6H 10.3 10.6 10.7 8H 11.5 11.8 11.9 12H 13.0 13.2 13.4 4H 8.9 9.3 9.4 6H 11.4 11.6 11.8 8H 12.8 13.0 13.3 12H 14.5 14.6 14.9 4H 9.2 9.5 9.6 6H 11.8 12.0 12.2 8H 13.3 13.5 13.8 observer position for the luminaire dist	To lamp axis 2H	To lamp axis To l	To lamp axis To l	To lamp axis To	to lamp axis to	To lamp axis to

