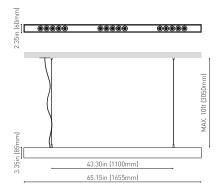


BLACK FOSTER SUSP 1600 UL FLOOD 2700K NTMG



DIMENSIONS



Α	W/	٩R	D	S





Name
Reference
Colo
Category

	LIGHT SOURCE
Туре	LED
Gross luminous flux	2850 Lm
Color temperature	2700 K
Chromatic stability	MacAdam Step 3
Color Rendering Index	CRI>90
Power	31.5 W
Current	700 mA
Efficacy	90 Lm/W
LED lifespan	L80B10 >60.000h

PRODUCT

U3212010NTMG

SUSPENSION

Textured black-Metallized gold

	LIGHTING FIXTURE PHOTOMETRIC DATA					
Lighting efficiency	92%					
Delivered luminous flux	2622 Lm					
Light beam angle	38°					

LIGHTING FIXTURE | ELECTRICAL DATA

Included: ERP-PSB series or similar
37,00 W
50/60 Hz
0-10V / TRIAC/ELV dimming only at 120V

	OTHER DATA
Environmental location	DAMP
Junction box cover	Included. For octogonal Junction box
Junction box cover color	Textured black. Other finishing, please consult
unction box cover measurements	Ø5.51 in Ø140 mm
Cord Length	MAX. 10 ft MAX. 3.05 m
Fast adjustment tensioner	Yes
Weight	9.42 lb 4275 gr
Packaged weight	13.01 lb 5900 gr
Packaging dimensions	Ø6.10x68.31 in Ø155x1735 mm
Materials	Aluminium - Acrylonitrile Butadiene Styrene - Polycarbonate

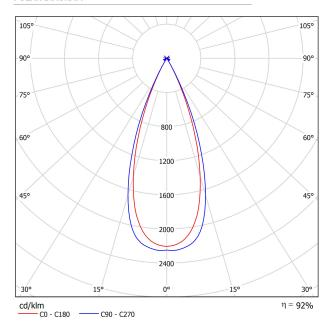


Black Foster Suspension is the product that transfers the claimed effect "The Invisible Black" to a linear suspended system. It is composed by a series of modules which combine light emisions with dark segments. Nevertheless, wether if it is On or Off, Black Foster always preserves the aesthetic of a perfect dark line.

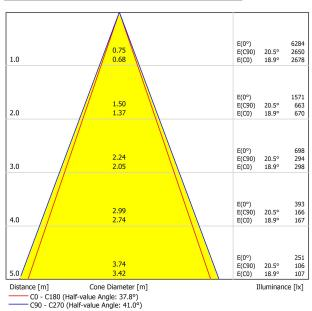




POLAR DIAGRAM



CONICAL DIAGRAM



UGR

Glare E	valuat	ion Ac	cordi	ng to l	JGR						
ρ Ceiling		70	70	50	50	30	70	70	50	50	30
ρ Walls		50	30	50	30	30	50	30	50	30	30
ρ Floor		20	20	20	20	20	20	20	20	20	20
Room S X	Size Y	Viewing direction at right angles to lamp axis				Viewing direction parallel to lamp axis					
2H	2H 3H 4H 6H 8H 12H	-15.9 -11.8 -11.8 -10.5 -9.3 -8.7	-15.3 -11.2 -11.2 -10.0 -8.8 -8.3	-15.7 -11.5 -11.5 -10.2 -9.0 -8.4	-15.1 -11.0 -11.0 -9.7 -8.5 -8.0	-14.9 -10.8 -10.7 -9.4 -8.2 -7.7	-16.2 -14.4 -9.8 -6.8 -6.2 -6.0	-15.6 -13.8 -9.3 -6.3 -5.8 -5.5	-16.0 -14.1 -9.5 -6.5 -5.9 -5.6	-15.4 -13.6 -9.0 -6.0 -5.5 -5.2	-15.2 -13.3 -8.8 -5.7 -5.2 -4.9
4H	2H 3H 4H 6H 8H 12H	-13.8 -10.7 -10.3 -8.8 -7.2 -6.7	-13.2 -10.2 -9.9 -8.5 -6.9 -6.4	-13.5 -10.3 -9.9 -8.4 -6.8 -6.3	-13.0 -9.9 -9.6 -8.2 -6.5 -6.0	-7.7 -9.6 -9.2 -7.8 -6.1 -5.6	-13.9 -12.1 -8.0 -4.4 -3.8 -3.5	-3.3 -13.4 -11.6 -7.6 -4.1 -3.5 -3.3	-3.6 -11.7 -7.6 -4.0 -3.4 -3.1	-3.2 -13.1 -11.3 -7.2 -3.7 -3.2 -2.9	-12.9 -11.0 -6.9 -3.3 -2.8 -2.4
8H	4H 6H 8H 12H	-8.1 -6.5 -4.7 -4.4	-7.8 -6.3 -4.6 -4.3	-7.7 -6.0 -4.3 -3.9	-7.4 -5.8 -4.1 -3.8	-7.0 -5.4 -3.7 -3.3	-6.8 -3.1 -2.5 -1.8	-6.6 -2.9 -2.3 -1.7	-6.4 -2.6 -2.0 -1.3	-6.2 -2.4 -1.9 -1.2	-5.8 -2.0 -1.4 -0.7
12H	4H 6H 8H	-7.5 -5.8 -4.2	-7.3 -5.6 -4.0	-7.1 -5.3 -3.7	-6.9 -5.1 -3.6	-6.5 -4.7 -3.1	-6.8 -2.9 -2.3	-6.5 -2.7 -2.1	-6.3 -2.4 -1.8	-6.1 -2.3 -1.7	-5.7 -1.8 -1.2
Variation of t	he observe	r position	for the lun	ninaire dist	ances S						
S = 1.	S = 1.0H				1.0						
Standard Correc Summa	tion										
Corrected Gla	re Indices	referring t	o 2850lm	Total Lumi	inous Flux						

