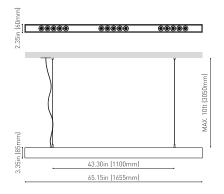


BLACK FOSTER SUSP 1600 UL FLOOD 3000K NT

LIGHTING FIXTURE | PHOTOMETRIC DATA



DIMENSIONS



A١	W.A	\RI	DS





Name
Reference
Color
Category

Category	SUSPENSION
	LIGHT SOURCE
Туре	LED
Gross luminous flux	3150 Lm
Color temperature	3000 K
Chromatic stability	MacAdam Step 3
Color Rendering Index	CRI>90
Power	31.5 W
Current	700 mA
Efficacy	100 Lm/W
LED lifespan	L80B10 >60.000h

PRODUCT

U3212011NT Textured black

Delivered luminous flux	2898 Lm
Light beam angle	38°
	LIGHTING FIXTURE ELECTRICAL DATA
Deive	ladidad EDD DCD andra andrallar

92%

Lighting efficiency

Driver	Included: ERP-PSB series or similar
Power values of the system	37,00 W
Frequency	50/60 Hz
Dimming	0-10V / TRIAC/ELV dimming only at 120V

	OTHER DATA				
Environmental location	DAMP				
Junction box cover	Included. For octogonal Junction box				
Junction box cover color	Textured black. Other finishing, please consult				
Junction box cover measurements	Ø5.51 ın Ø140 mm				
Cord Length	MAX. 10 ft MAX. 3.05 m				
Fast adjustment tensioner	Yes				
Weight	9.42 lb 4275 gr				
Packaged weight	13.01 lb 5900 gr				
Packaging dimensions	Ø6.10x68.31 in Ø155x1735 mm				
Materials	Aluminium - Acrylonitrile Butadiene Styrene - Polycarbonate				

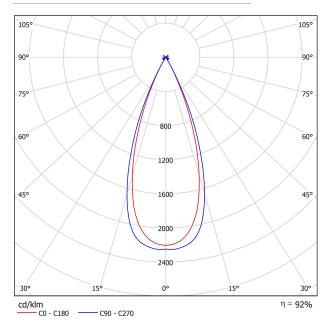


Black Foster Suspension is the product that transfers the claimed effect "The Invisible Black" to a linear suspended system. It is composed by a series of modules which combine light emisions with dark segments. Nevertheless, wether if it is On or Off, Black Foster always preserves the aesthetic of a perfect dark line.

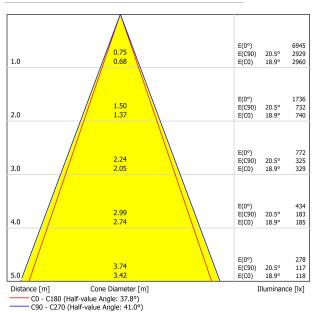




POLAR DIAGRAM



CONICAL DIAGRAM



UGR

Glare Evaluation According to UGR											
ρ Ceiling		70	70	50	50	30	70	70	50	50	30
ρ Walls		50	30	50	30	30	50	30	50	30	30
ρ Floor		20	20	20	20	20	20	20	20	20	20
Room S X	Size Y	Vie	Viewing direction at right angles to lamp axis				Viewing direction parallel to lamp axis				
2H	2H 3H 4H 6H 8H 12H	-15.6 -11.5 -11.4 -10.1 -8.9 -8.4	-15.0 -10.9 -10.9 -9.6 -8.5 -7.9	-15.3 -11.2 -11.1 -9.8 -8.6 -8.0	-14.8 -10.7 -10.6 -9.4 -8.2 -7.6	-14.6 -10.4 -10.4 -9.1 -7.9 -7.3	-15.9 -14.0 -9.5 -6.4 -5.9 -5.6	-15.3 -13.4 -8.9 -5.9 -5.4 -5.2	-15.7 -13.7 -9.2 -6.1 -5.6 -5.3	-15.1 -13.2 -8.7 -5.6 -5.1 -4.9	-14.9 -13.0 -8.4 -5.4 -4.8 -4.6
4H	2H 3H 4H 6H 8H 12H	-13.4 -10.3 -9.9 -8.5 -6.8 -6.3	-7.9 -12.9 -9.9 -9.6 -8.2 -6.5 -6.1	-13.1 -10.0 -9.6 -8.1 -6.4 -5.9	-7.0 -12.7 -9.6 -9.2 -7.8 -6.2 -5.7	-7.3 -12.4 -9.3 -8.9 -7.4 -5.8 -5.3	-3.6 -11.7 -7.6 -4.1 -3.5 -3.2	-3.2 -13.1 -11.3 -7.2 -3.7 -3.2 -2.9	-3.3 -13.3 -11.4 -7.2 -3.7 -3.1 -2.7	-12.8 -11.0 -6.9 -3.4 -2.8 -2.5	-12.5 -10.7 -6.6 -3.0 -2.4 -2.1
8H	4H 6H 8H 12H	-7.7 -6.1 -4.4 -4.0	-7.5 -5.9 -4.2 -3.9	-7.3 -5.7 -3.9 -3.6	-7.1 -5.5 -3.8 -3.4	-6.7 -5.1 -3.3 -3.0	-6.5 -2.7 -2.1 -1.5	-6.2 -2.5 -2.0 -1.3	-6.1 -2.3 -1.7 -1.0	-5.8 -2.1 -1.5 -0.9	-5.4 -1.6 -1.1 -0.4
12H	4H 6H 8H	-7.2 -5.4 -3.8	-7.0 -5.2 -3.7	-6.8 -4.9 -3.3	-6.6 -4.8 -3.2	-6.1 -4.3 -2.7	-6.4 -2.6 -1.9	-6.2 -2.4 -1.8	-6.0 -2.1 -1.4	-5.8 -2.0 -1.3	-5.3 -1.5 -0.8
Variation of the	he observe	r position	for the lun	ninaire dist	ances S						
S = 1.0 S = 1.0 S = 2.0	5H	+4.3 / -1.8 +6.8 / -2.0 +8.8 / -2.6			+2.3 / -0.6 +4.2 / -1.0 +5.9 / -2.3						
Correct	Standard table Correction Summand										
Corrected Gla	re Indices	referring t	o 3150lm	Total Lumi	nous Flux						

