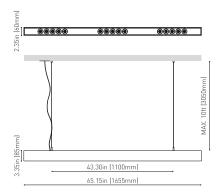


BLACK FOSTER SUSP 1600 UL FLOOD DIM ON BOARD 3000K WT



DIMENSIONS



Nam
Reference
Colo
Categor

Color	Textured white				
Category	SUSPENSION				
	LIGHT SOURCE				
Туре	LED				
Gross luminous flux	3150 Lm				
Color temperature	3000 K				
Chromatic stability	MacAdam Step 3				
Color Rendering Index	CRI>90				
Power	31.5 W				
Current	700 mA				
Efficacy	100 Lm/W				
LED lifespan	L80B10 >60.000h				

PRODUCT

U3212051WT

	LIGHTING FIXTURE PHOTOMETRIC DATA				
Lighting efficiency	92%				
Delivered luminous flux	2898 Lm				
Light beam angle	38°				

	LIGHTING FIXTURE ELECTRICAL DATA				
Driver	Included: ERP-PSB series or similar				
Power values of the system	37,00 W				
Frequency	50/60 Hz				
Dimming	DIM on Board				

	OTHER DATA
Environmental location	DAMP
Junction box cover	Included. For octogonal Junction box
Junction box cover color	Textured white. Other finishing, please consult
Junction box cover measurements	Ø5.51 in Ø140 mm
Cord Length	MAX. 10 ft MAX. 3.05 m
Fast adjustment tensioner	Yes
Weight	9.42 lb 4275 gr
Packaged weight	13.01 lb 5900 gr
Packaging dimensions	Ø6.10x68.31 in Ø155x1735 mm
Materials	Aluminium - Acrylonitrile Butadiene Styrene - Polycarbonate

AWARDS





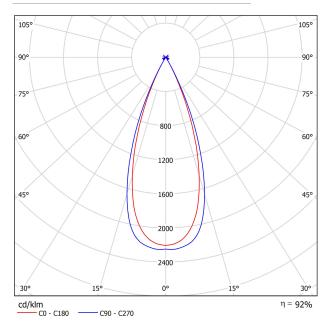


Black Foster Suspension is the product that transfers the claimed effect "The Invisible Black" to a linear suspended system. It is composed by a series of modules which combine light emisions with dark segments. Nevertheless, wether if it is On or Off, Black Foster always preserves the aesthetic of a perfect dark line.

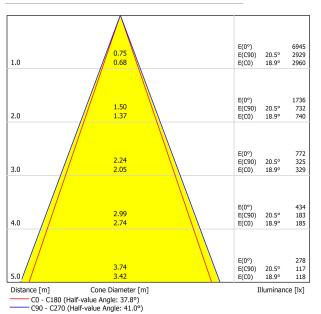




POLAR DIAGRAM



CONICAL DIAGRAM



UGR

				ng to l							
ρ Ceiling		70	70	50	50	30	70	70	50	50	30
ρ Walls		50	30	50	30	30	50	30	50	30	30
ρ Floor		20	20	20	20	20	20	20	20	20	20
Room Size X Y		Viewing direction at right angles to lamp axis				Viewing direction parallel to lamp axis					
2H	2H 3H 4H 6H 8H 12H	-15.6 -11.5 -11.4 -10.1 -8.9 -8.4	-15.0 -10.9 -10.9 -9.6 -8.5 -7.9	-15.3 -11.2 -11.1 -9.8 -8.6 -8.0	-14.8 -10.7 -10.6 -9.4 -8.2 -7.6	-14.6 -10.4 -10.4 -9.1 -7.9 -7.3	-15.9 -14.0 -9.5 -6.4 -5.9 -5.6	-15.3 -13.4 -8.9 -5.9 -5.4 -5.2	-15.7 -13.7 -9.2 -6.1 -5.6 -5.3	-15.1 -13.2 -8.7 -5.6 -5.1 -4.9	-14.9 -13.0 -8.4 -5.4 -4.8 -4.6
4H	2H 3H 4H 6H 8H 12H	-8.4 -13.4 -10.3 -9.9 -8.5 -6.8 -6.3	-7.9 -12.9 -9.9 -9.6 -8.2 -6.5 -6.1	-8.0 -13.1 -10.0 -9.6 -8.1 -6.4 -5.9	-7.6 -12.7 -9.6 -9.2 -7.8 -6.2 -5.7	-7.3 -12.4 -9.3 -8.9 -7.4 -5.8 -5.3	-5.6 -13.6 -11.7 -7.6 -4.1 -3.5 -3.2	-5.2 -13.1 -11.3 -7.2 -3.7 -3.2 -2.9	-5.3 -13.3 -11.4 -7.2 -3.7 -3.1 -2.7	-4.9 -12.8 -11.0 -6.9 -3.4 -2.8 -2.5	-4.6 -12.5 -10.7 -6.6 -3.0 -2.4 -2.1
8H	4H 6H 8H 12H	-7.7 -6.1 -4.4 -4.0	-7.5 -5.9 -4.2 -3.9	-7.3 -5.7 -3.9 -3.6	-7.1 -5.5 -3.8 -3.4	-6.7 -5.1 -3.3 -3.0	-6.5 -2.7 -2.1 -1.5	-6.2 -2.5 -2.0 -1.3	-6.1 -2.3 -1.7 -1.0	-5.8 -2.1 -1.5 -0.9	-5.4 -1.6 -1.1 -0.4
12H	4H 6H 8H	-7.2 -5.4 -3.8	-7.0 -5.2 -3.7	-6.8 -4.9 -3.3	-6.6 -4.8 -3.2	-6.1 -4.3 -2.7	-6.4 -2.6 -1.9	-6.2 -2.4 -1.8	-6.0 -2.1 -1.4	-5.8 -2.0 -1.3	-5.3 -1.5 -0.8
Variation of t	he observe	r position	for the lun	ninaire dist	ances S						
S = 1.0H			+2.3 / -0.6 +4.2 / -1.0 +5.9 / -2.3								
Standard table Correction Summand											

