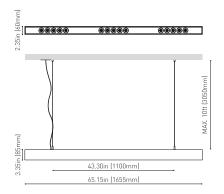




DIMENSIONS



Name	BLACK FOSTER SUSP 1600 UL SPOT 3000K NTMG
Reference	U3212111NTMG
Color	Textured black-Metallized gold
Category	SUSPENSION
	LIGHT SOURCE
Туре	LED
Gross luminous flux	
Color temperature	3000 K
Chromatic stability	
Color Rendering Index	CRI>90
Power	31.5 W
Current	700 mA
LED lifespan	L80B10 >60.000h
	LIGHTING FIXTURE PHOTOMETRIC DATA
Lighting efficiency	90%
Delivered luminous flux	2835 Lm
Light beam angle	19°
Eight Beam angle	
	LIGHTING FIXTURE ELECTRICAL DATA
Driver	Included: ERP-PSB series or similar
Power values of the system	37,00 W
Frequency	50/60 Hz
Dimming	0-10V / TRIAC/ELV dimming only at 120V
	OTHER DATA
Environmental location	DAMP
Cord Length	MAX. 3.05 m
Fast adjustment tensioner	Yes
Weight	9.42 lb 4275 gr

PRODUCT



13.01 lb | 5900 gr

Ø6.10x68.31 in | Ø155x1735 mm

Aluminium - Acrylonitrile Butadiene Styrene - Polycarbonate

Packaged weight

Materials

Packaging dimensions

AWARDS



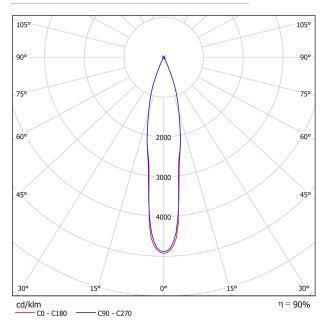


Black Foster Suspension is the product that transfers the claimed effect "The Invisible Black" to a linear suspended system. It is composed by a series of modules which combine light emisions with dark segments. Nevertheless, wether if it is On or Off, Black Foster always preserves the aesthetic of a perfect dark line.

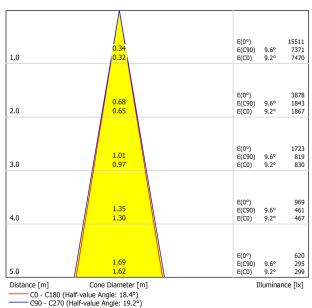




POLAR DIAGRAM



CONICAL DIAGRAM



UGR

Glare Evaluation According to UGR											
ρ Ceiling		70	70	50	50	30	70	70	50	50	30
ρ Walls		50	30	50	30	30	50	30	50	30	30
ρ Floor		20	20	20	20	20	20	20	20	20	20
Room Size X Y		Viewing direction at right angles to lamp axis				Viewing direction parallel to lamp axis					
2H	2H 3H 4H 6H 8H 12H	-1.4 2.1 4.0 6.3 7.4 8.8	-0.8 2.7 4.6 6.8 7.9 9.3	-1.2 2.3 4.3 6.6 7.7 9.1	-0.6 2.9 4.9 7.1 8.2 9.6	-0.4 3.1 5.1 7.4 8.5 9.9	-0.6 3.3 5.2 7.4 8.7 10.1	0.1 3.9 5.7 8.0 9.2 10.6	-0.3 3.6 5.5 7.8 9.0 10.4	0.3 4.2 6.0 8.2 9.5 10.9	0.5 4.4 6.2 8.5 9.8 11.2
4H	2H 3H 4H 6H 8H 12H	-0.1 3.7 5.7 8.0 9.2 10.7	0.5 4.1 6.2 8.4 9.6 11.0	0.2 4.0 6.1 8.4 9.7 11.2	0.8 4.4 6.5 8.7 9.9	1.0 4.8 6.8 9.1 10.3 11.8	0.5 4.5 6.6 9.0 10.3 11.9	1.1 5.0 7.0 9.3 10.6 12.1	0.8 4.9 6.9 9.4 10.7 12.3	1.3 5.3 7.3 9.7 11.0 12.5	1.6 5.6 7.6 10.1 11.4 13.0
8H	4H 6H 8H 12H	6.7 9.2 10.6 12.2	7.0 9.4 10.8 12.4	7.1 9.6 11.0 12.7	7.4 9.8 11.2 12.9	7.8 10.3 11.7 13.3	7.3 9.9 11.5 13.2	7.6 10.2 11.7 13.4	7.7 10.4 11.9 13.7	8.0 10.6 12.1 13.8	8.4 11.0 12.6 14.3
12H	4H 6H 8H	7.0 9.5 11.1	7.2 9.7 11.2	7.4 10.0 11.6	7.6 10.2 11.7	8.1 10.6 12.2	7.5 10.2 11.9	7.8 10.4 12.0	7.9 10.7 12.3	8.2 10.9 12.5	8.6 11.3 13.0
Variation of the	ne observe	r position	for the lun	ninaire dist	ances S						
S = 1.0 S = 1.0 S = 2.0	5H	+0.2 / -0.1 +0.3 / -0.3 +0.5 / -0.5				+0.2 / -0.1 +0.3 / -0.3 +0.5 / -0.5					
Standard Correct Summa	tion										
Corrected Gla	re Indices	referring t	o 3150lm	Total Lumi	nous Flux						

