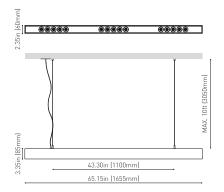




DIMENSIONS



Name	BLACK FOSTER SUSP 1600 UL SPOT 4000K WT				
Reference	U3212112WT				
Color	Textured white				
Category	SUSPENSION				
	LIGHT SOURCE				
Туре	LED				
Gross luminous flux	3750 Lm				
Color temperature	4000 K				
Chromatic stability	MacAdam Step 3				
Color Rendering Index	CRI>90				
Power	31.5 W				
Current	700 mA				
LED lifespan	L80B10 >60.000h				
Lighting efficiency	PHOTOMETRIC DATA 90%				
Delivered luminous flux	3375 Lm				
Light beam angle	19°				
	LIGHTING FIXTURE ELECTRICAL DATA				
Driver	Included: ERP-PSB series or similar				
Power values of the system	37,00 W				
Frequency	50/60 Hz				
Dimming	0-10V / TRIAC/ELV dimming only at 120V				
	OTHER DATA				
Environmental location	DAMP				
Cord Length					
	MAX. 3.05 m				
Fast adjustment tensioner	MAX. 3.05 m 				

PRODUCT



9.42 lb | 4275 gr

13.01 lb | 5900 gr

Ø6.10x68.31 in | Ø155x1735 mm

Aluminium - Acrylonitrile Butadiene Styrene - Polycarbonate

Weight Packaged weight

Materials

Packaging dimensions

AWARDS



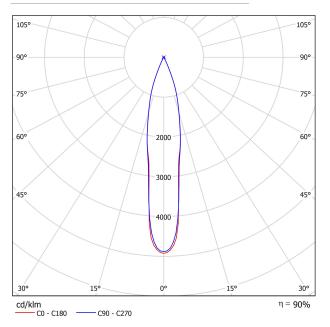


Black Foster Suspension is the product that transfers the claimed effect "The Invisible Black" to a linear suspended system. It is composed by a series of modules which combine light emisions with dark segments. Nevertheless, wether if it is On or Off, Black Foster always preserves the aesthetic of a perfect dark line.

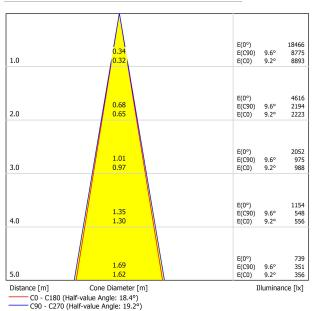




POLAR DIAGRAM



CONICAL DIAGRAM



UGR

Glare Evaluation According to UGR											
ρ Ceiling		70	70	50	50	30	70	70	50	50	30
ρ Walls		50	30	50	30	30	50	30	50	30	30
ρ Floor		20	20	20	20	20	20	20	20	20	20
Room Size X Y		Viewing direction at right angles to lamp axis				Viewing direction parallel to lamp axis					
2H	2H 3H 4H 6H 8H 12H	-0.8 2.7 4.6 6.9 8.0 9.4	-0.2 3.3 5.2 7.4 8.5 9.9	-0.6 2.9 4.9 7.2 8.3 9.7	0.0 3.5 5.5 7.7 8.8 10.2	0.2 3.7 5.7 8.0 9.1 10.5	0.0 3.9 5.8 8.0 9.3 10.7	0.7 4.5 6.3 8.6 9.8 11.2	0.3 4.2 6.1 8.4 9.6 11.0	0.9 4.8 6.6 8.9 10.1 11.5	1.1 5.0 6.8 9.1 10.4 11.8
4H	2H 3H 4H 6H 8H 12H	0.5 4.3 6.3 8.6 9.9	1.1 4.7 6.8 9.0 10.2 11.6	0.8 4.6 6.7 9.0 10.3 11.8	1.4 5.0 7.1 9.4 10.5 12.0	1.6 5.4 7.4 9.7 10.9	1.1 5.1 7.2 9.6 10.9 12.5	1.7 5.6 7.6 9.9 11.2 12.7	1.4 5.5 7.5 10.0 11.3 12.9	1.9 5.9 7.9 10.3 11.6 13.1	2.2 6.2 8.3 10.7 12.0 13.6
8H	4H 6H 8H 12H	7.3 9.8 11.2 12.8	7.6 10.0 11.4 13.0	7.7 10.2 11.7 13.3	8.0 10.4 11.8 13.5	8.4 10.9 12.3 14.0	7.9 10.5 12.1 13.8	8.2 10.8 12.3 14.0	8.3 11.0 12.5 14.3	8.6 11.2 12.7 14.5	9.0 11.6 13.2 14.9
12H	4H 6H 8H	7.6 10.1 11.7	7.9 10.3 11.8	8.0 10.6 12.2	8.3 10.8 12.3	8.7 11.2 12.8	8.1 10.8 12.5	8.4 11.0 12.6	8.5 11.3 13.0	8.8 11.5 13.1	9.2 11.9 13.6
Variation of t	he observe	r position	for the lun	ninaire dist	ances S						
S = 1. S = 1. S = 2.	5H	+0.2 / -0.1 +0.3 / -0.3 +0.5 / -0.5				+0.2 / -0.1 +0.3 / -0.3 +0.5 / -0.5					
Standard Correc Summa	tion										
Corrected Gla	re Indices	referring t	o 3750lm	Total Lumi	nous Flux						

