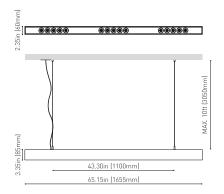




## DIMENSIONS



Name	BLACK FOSTER SUSP 1600 UL SPOT 4000K WT
Reference	U3212112WT
Color	Textured white
Category	SUSPENSION
	LIGHT SOURCE
Туре	LED
Gross luminous flux	3750 Lm
Color temperature	4000 K
Chromatic stability	MacAdam Step 3
Color Rendering Index	CRI>90

Power

Current

Efficacy

LED lifespan

PRODUCT

31.5 W

700 mA

119 Lm/W

L80B10 >60.000h

	LIGHTING FIXTURE   PHOTOMETRIC DATA
Lighting efficiency	90%
Delivered luminous flux	3375 Lm
Light beam angle	19°

	LIGHTING FIXTURE   ELECTRICAL DATA				
Driver	Included: ERP-PSB series or similar				
Power values of the system	37,00 W				
Frequency	50/60 Hz				
Dimming	0-10V / TRIAC/ELV dimming only at 120V				

	OTHER DATA				
Environmental location	DAMP				
Junction box cover	Included. For octogonal Junction box				
Junction box cover color	Textured white. Other finishing, please consult				
Junction box cover measurements	Ø5.51 in   Ø140 mm				
Cord Length	MAX. 3.05 m				
Fast adjustment tensioner	Yes				
Weight	9.42 lb   4275 gr				
Packaged weight	13.01 lb   5900 gr				
Packaging dimensions	Ø6.10x68.31 in   Ø155x1735 mm				
Materials	Aluminium - Acrylonitrile Butadiene Styrene - Polycarbonate				

AWARDS





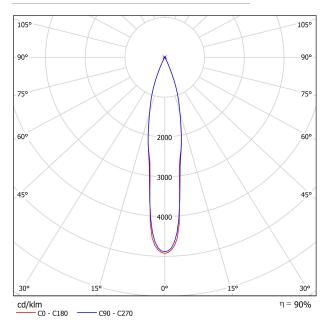


Black Foster Suspension is the product that transfers the claimed effect "The Invisible Black" to a linear suspended system. It is composed by a series of modules which combine light emisions with dark segments. Nevertheless, wether if it is On or Off, Black Foster always preserves the aesthetic of a perfect dark line.

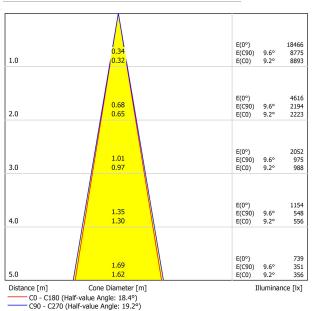




## POLAR DIAGRAM



## CONICAL DIAGRAM



UGR

Glare E	valuat										
ρ Ceiling		70	70	50	50	30	70	70	50	50	30
ρ Walls		50	30	50	30	30	50	30	50	30	30
ρ Floor		20	20	20	20	20	20	20	20	20	20
Room Size X Y		Viewing direction at right angles to lamp axis				Viewing direction parallel to lamp axis					
2H	2H 3H 4H 6H 8H 12H	-0.8 2.7 4.6 6.9 8.0 9.4	-0.2 3.3 5.2 7.4 8.5 9.9	-0.6 2.9 4.9 7.2 8.3 9.7	0.0 3.5 5.5 7.7 8.8 10.2	0.2 3.7 5.7 8.0 9.1 10.5	0.0 3.9 5.8 8.0 9.3 10.7	0.7 4.5 6.3 8.6 9.8 11.2	0.3 4.2 6.1 8.4 9.6 11.0	0.9 4.8 6.6 8.9 10.1 11.5	1.1 5.0 6.8 9.1 10.4 11.8
4H	2H 3H 4H 6H 8H 12H	0.5 4.3 6.3 8.6 9.9 11.3	1.1 4.7 6.8 9.0 10.2 11.6	0.8 4.6 6.7 9.0 10.3 11.8	1.4 5.0 7.1 9.4 10.5 12.0	1.6 5.4 7.4 9.7 10.9	1.1 5.1 7.2 9.6 10.9 12.5	1.7 5.6 7.6 9.9 11.2 12.7	1.4 5.5 7.5 10.0 11.3 12.9	1.9 5.9 7.9 10.3 11.6 13.1	2.2 6.2 8.3 10.7 12.0 13.6
8H	4H 6H 8H 12H	7.3 9.8 11.2 12.8	7.6 10.0 11.4 13.0	7.7 10.2 11.7 13.3	8.0 10.4 11.8 13.5	8.4 10.9 12.3 14.0	7.9 10.5 12.1 13.8	8.2 10.8 12.3 14.0	8.3 11.0 12.5 14.3	8.6 11.2 12.7 14.5	9.0 11.6 13.2 14.9
12H	4H 6H 8H	7.6 10.1 11.7	7.9 10.3 11.8	8.0 10.6 12.2	8.3 10.8 12.3	8.7 11.2 12.8	8.1 10.8 12.5	8.4 11.0 12.6	8.5 11.3 13.0	8.8 11.5 13.1	9.2 11.9 13.6
Variation of t	he observe	r position	for the lun	ninaire dist	ances S						
S = 1. S = 1. S = 2.	5H		+0.2 / -0.1 +0.3 / -0.3 +0.5 / -0.5			+0.2 / -0.1 +0.3 / -0.3 +0.5 / -0.5					
Correc	Standard table Correction Summand										
Corrected Gla	are Indices	referring t	o 3750lm	Total Lumi	nous Flux						

