




DIMENSIONS

2.35in (60mm)



Janu (85mm)



PRODUCT

BLACK FOSTER SURF 5 UL FLOOD 3000K NTMG

U3204011NTMG

Textured black-Metallized gold

SURFACE

LIGHT SOURCE

Type LED

Name Reference

Color

Category

Gross luminous flux

Color temperature

Chromatic stability

Color Rendering Index

Power

Current

LED lifespan

LIOITI JOOKOI

1050 Lm

3000 K

MacAdam Step 3

CRI>90

10.5 W

700 mA

100 Lm/W

L80B10 >60.000h

LIGHTING FIXTURE | PHOTOMETRIC DATA

Lighting efficiency 92

Delivered luminous flux

Light beam angle

92% 966 Lm

38°

LIGHTING FIXTURE | ELECTRICAL DATA

Driver

Power values of the system

Frequency

Dimming

Included: APS L9WCD series

13,00 W

50/60 Hz

0-10V / TRIAC

OTHER DATA

Environmental location

Junction box cover

. . . .

Junction box cover color

Junction box cover measurements

Weight

Materials

Packaged weight

Packaging dimensions

DAMP

Included. For octogonal Junction box

Textured white. Other finishing, please consult

Ø4.33 in | Ø110 mm

2.37 lb | 1077 gr

2.63 lb | 1192 gr

11.61x6.10x2.87 in | 295x155x73 mm

Aluminium - Acrylonitrile Butadiene Styrene - Polycarbonate



AWARDS



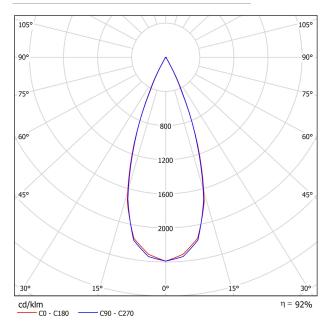


Black Foster Surface is the product that transfers the claimed effect "The Invisible Black" to a linear system in surface application. Black Foster has a very discrete presence in the interior design due to its reduced dimensions and its extremely low glare helping the piece not to gain much prominence.

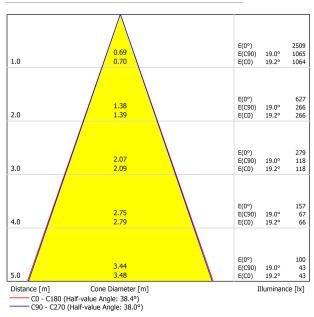




POLAR DIAGRAM



CONICAL DIAGRAM



UGR

Cailina		70	70	50	50	30	70	70	50	50	30
Ceiling		50	30	50	30	30	50	30	50	30	30
Walls Floor		20	20	20	20	20	20	20	20	20	20
Room Size		Viewing direction at right angles					Viewing direction parallel				
X Y		to lamp axis					to lamp axis				
2H	2H	-13.4	-12.8	-13.2	-12.6	-12.4	-14.3	-13.6	-14.0	-13.5	-13.
	3H	-7.1	-6.5	-6.8	-6.3	-6.0	-7.0	-6.4	-6.7	-6.2	-5.9
	4H	-3.6	-3.0	-3.3	-2.8	-2.5	-3.0	-2.5	-2.7	-2.2	-2.0
	6H	0.1	0.6	0.4	0.8	1.1	0.4	0.9	0.8	1.2	1.5
	8H	1.9	2.4	2.2	2.7	3.0	2.2	2.7	2.6	3.0	3.3
	12H	3.9	4.4	4.3	4.7	5.0	4.3	4.7	4.6	5.0	5.3
4H	2H	-10.8	-10.3	-10.5	-10.0	-9.8	-11.2	-10.7	-10.9	-10.4	-10
	3H	-4.9	-4.4	-4.5	-4.1	-3.8	-4.7	-4.2	-4.3	-3.9	-3.
	4H	-1.4	-1.0	-1.1	-0.7	-0.4	-1.0	-0.6	-0.6	-0.3	0.:
	6H	2.1	2.4	2.5	2.8	3.2	2.4	2.7	2.8	3.1	3.5
	8H	4.0	4.3	4.4	4.7	5.1	4.3	4.6	4.7	4.9	5.3
	12H	6.0	6.3	6.5	6.7	7.1	6.4	6.6	6.8	7.0	7.4
8H	4H	0.1	0.4	0.5	0.8	1.2	0.4	0.7	0.8	1.1	1.5
	6H	3.7	4.0	4.2	4.4	4.8	3.9	4.2	4.4	4.6	5.
	8H	5.7	5.9	6.2	6.3	6.8	5.9	6.1	6.4	6.5	7.
	12H	7.9	8.0	8.4	8.5	9.0	8.1	8.3	8.6	8.7	9.2
12H	4H	0.6	0.9	1.1	1.3	1.7	0.9	1.1	1.3	1.5	1.5
	6H	4.3	4.5	4.8	5.0	5.4	4.5	4.7	5.0	5.1	5.
	8H	6.4	6.6	6.9	7.0	7.5	6.6	6.7	7.1	7.2	7.
ariation of t	he observe	r position	for the lun	ninaire dist	ances S						
S = 1.0H		+0.9 / -0.3					+1.3 / -0.4				
S = 1.5H		+1.9 / -0.6					+2.7 / -0.7				
S = 2.0H		+3.1 / -0.8					+4.2 / -1.0				
Standard table											
Correction											

