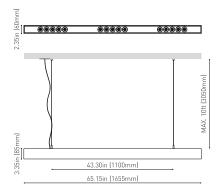




DIMENSIONS



	I RODOOT
Name	BLACK FOSTER SUSP 1600 UL FLOOD DIM ON BOARD 2700K WT
Reference	U3212050WT
Color	Textured white
Category	SUSPENSION
	LIGHT SOURCE
Туре	LED
Gross luminous flux	2850 Lm
Color temperature	2700 K
Chromatic stability	MacAdam Step 3
Color Rendering Index	CRI>90
Power	31.5 W

700 mA

90 Lm/W

L80B10 >60.000h

Current

Efficacy

LED lifespan

PRODUCT

Lighting efficiency

Delivered luminous flux
Light beam angle

Light pedminous flux

	LIGHTING FIXTURE ELECTRICAL DATA				
Driver	Included: ERP-PSB series or similar				
Power values of the system	37,00 W				
Frequency	50/60 Hz				
Dimming	DIM on Board				

CTUED DATA					
OTHER DATA					
DAMP					
Included. For octogonal Junction box					
Textured white. Other finishing, please consult					
Ø5.51 in Ø140 mm					
MAX. 10 ft MAX. 3.05 m					
Yes					
9.42 lb 4275 gr					
13.01 lb 5900 gr					
Ø6.10x68.31 in Ø155x1735 mm					
Aluminium - Acrylonitrile Butadiene Styrene - Polycarbonate					

AWARDS





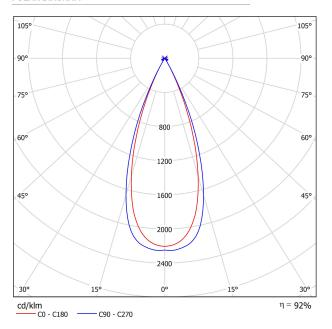


Black Foster Suspension is the product that transfers the claimed effect "The Invisible Black" to a linear suspended system. It is composed by a series of modules which combine light emisions with dark segments. Nevertheless, wether if it is On or Off, Black Foster always preserves the aesthetic of a perfect dark line.

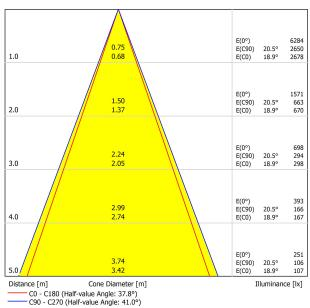




POLAR DIAGRAM



CONICAL DIAGRAM



UGR

0.11		70	70	50	50	30	70	70	50	50	30
Ceiling		50	30	50	30	30	50	30	50	30	30
Walls		20	20	20	20	20	20	20	20	20	20
Floor							20				20
Room S X	Size Y	Viewing direction at right angles to lamp axis				Viewing direction parallel to lamp axis					
2H	2H 3H	-15.9 -11.8	-15.3 -11.2	-15.7 -11.5	-15.1 -11.0	-14.9 -10.8	-16.2 -14.4	-15.6 -13.8	-16.0 -14.1	-15.4 -13.6	-15.: -13.:
	4H	-11.8	-11.2	-11.5	-11.0	-10.7	-9.8	-9.3	-9.5	-9.0	-8.8
	6H	-10.5	-10.0	-10.2	-9.7	-9.4	-6.8	-6.3	-6.5	-6.0	-5.
	8H	-9.3	-8.8	-9.0	-8.5	-8.2	-6.2	-5.8	-5.9	-5.5	-5.
	12H	-8.7	-8.3	-8.4	-8.0	-7.7	-6.0	-5.5	-5.6	-5.2	-4.
4H	2H	-13.8	-13.2	-13.5	-13.0	-12.7	-13.9	-13.4	-13.6	-13.1	-12
	3H	-10.7	-10.2	-10.3	-9.9	-9.6	-12.1	-11.6	-11.7	-11.3	-11
	4H	-10.3	-9.9	-9.9	-9.6	-9.2	-8.0	-7.6	-7.6	-7.2	-6.
	6H	-8.8	-8.5	-8.4	-8.2	-7.8	-4.4	-4.1	-4.0	-3.7	-3.
		-7.2	-6.9	-6.8	-6.5	-6.1	-3.8	-3.5	-3.4	-3.2	-2.
	12H	-6.7	-6.4	-6.3	-6.0	-5.6	-3.5	-3.3	-3.1	-2.9	-2.
6H 8H	4H	-8.1	-7.8	-7.7	-7.4	-7.0	-6.8	-6.6	-6.4	-6.2	-5.
	6H	-6.5	-6.3	-6.0	-5.8	-5.4	-3.1	-2.9	-2.6	-2.4	-2.
	8H	-4.7	-4.6	-4.3	-4.1	-3.7	-2.5	-2.3	-2.0	-1.9	-1.
	12H	-4.4	-4.3	-3.9	-3.8	-3.3	-1.8	-1.7	-1.3	-1.2	-0.
12H	4H	-7.5	-7.3	-7.1	-6.9	-6.5	-6.8	-6.5	-6.3	-6.1	-5.
	6H	-5.8	-5.6	-5.3	-5.1	-4.7	-2.9	-2.7	-2.4	-2.3	-1.
	8H	-4.2	-4.0	-3.7	-3.6	-3.1	-2.3	-2.1	-1.8	-1.7	-1.
ariation of t	he observe	r position	for the lun	ninaire dist	ances S						
S = 1.0H +4.3 / -1.8				+2.3 / -0.6							
S = 1.5H		+6.8 / -2.0				+4.2 / -1.0					
S = 2.	0H		+8	3.8 / -2	2.6			+5	5.9 / -2	2.3	
Standard table											
Correction											

