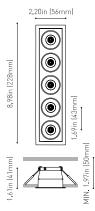




DIMENSIONS



	PRODUCT					
Name	BLACK FOSTER REC 5 UL FLOOD 3000K N					
Reference	U3194011N					
Color	Matt black					
Category	CEILING RECESSED					
	LIGHT SOURCE					
Туре	LED					
Gross luminous flux	Depending on Mounting Accessories Lm					
Color temperature	3000 K					
Chromatic stability	MacAdam Step 3					
Color Rendering Index	CRI>90					
Power	Depending on Mounting Accessories W					
Current	Depending on Mounting Accessories mA					
LED lifespan	L90B10>102.000h					
Delivered luminous flux Light beam angle	0 Lm 38°					
	LIGHTING FIXTURE ELECTRICAL DATA					
Driver	Requires remote driver					
Power values of the system	W					
Dimming	Depending on Mounting Accessories					
Environmental location	OTHER DATA DAMP					
Weight	0.75 lb 340 gr					
Packaged weight	0.96 lb 435 gr					
Packaging dimensions	10.0F./ 00.0.17 - 10/0.10/FF					
	10.35x4.09x2.17 in 263x104x55 mm					
Materials	Aluminium / Acrylonitrile Butadiene Styrene					

PRODUCT

AWARDS



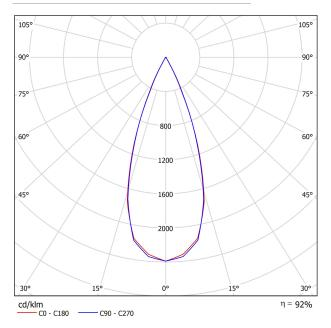


Black Foster is the product that transfers the claimed effect "The Invisible Black" to a recessed-isolated lineal luminary; also available in trimless version. If we take a closer view to the recessed model, its bezel is so thin than when lighted up, it is unperceived; offering an aesthetic of "visual trimless". Black Foster stands out for its refinement, its visual comfort and for almost completely hide the source of light from the human eye range.

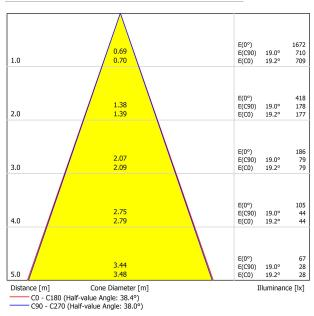




POLAR DIAGRAM



CONICAL DIAGRAM



UGR

0.11		70	70	50	50	30	70	70	50	50	30	
Ceiling		50	30	50	30	30	50	30	50	30	30	
Walls		20	20	20	20	20	20	20	20	20	20	
Floor Room S	N											
X	Y	Viewing direction at right angles to lamp axis				Viewing direction parallel to lamp axis						
2H	2H 3H	-14.8 -8.5	-14.2 -8.0	-14.6 -8.3	-14.0 -7.7	-13.8 -7.5	-15.7 -8.4	-15.1 -7.8	-15.5 -8.1	-14.9 -7.6	-14. -7.4	
	4H	-5.0	-4.5	-4.7	-4.2	-4.0	-4.5	-3.9	-4.2	-3.7	-3.4	
	6H	-1.4	-0.9	-1.1	-0.6	-0.3	-1.0	-0.5	-0.7	-0.2	0.1	
	8H	0.5	1.0	0.8	1.2	1.5	0.8	1.3	1.1	1.6	1.9	
	12H	2.5	2.9	2.8	3.2	3.5	2.8	3.3	3.2	3.6	3.9	
4H	2H	-12.3	-11.7	-12.0	-11.5	-11.2	-12.6	-12.1	-12.3	-11.8	-11	
	3H	-6.3	-5.8	-6.0	-5.5	-5.2	-6.1	-5.7	-5.8	-5.4	-5.	
	4H	-2.9	-2.5	-2.5	-2.2	-1.8	-2.4	-2.0	-2.1	-1.7	-1.	
	6H	0.7	1.0	1.1	1.4	1.8	1.0	1.3	1.4	1.7	2.	
	8H	2.6	2.8	3.0	3.2	3.6	2.8	3.1	3.2	3.5	3.9	
	12H	4.6	4.8	5.0	5.2	5.7	4.9	5.2	5.3	5.6	6.0	
8H	4H	-1.3	-1.1	-0.9	-0.7	-0.3	-1.1	-0.8	-0.6	-0.4	0.0	
	6H	2.3	2.5	2.8	2.9	3.4	2.5	2.7	3.0	3.1	3.	
	8H	4.3	4.5	4.7	4.9	5.4	4.5	4.7	4.9	5.1	5.	
	12H	6.4	6.6	6.9	7.0	7.5	6.7	6.8	7.2	7.3	7.	
12H	4H	-0.8	-0.6	-0.4	-0.2	0.2	-0.6	-0.3	-0.2	0.1	0.	
	6H	2.9	3.1	3.4	3.5	4.0	3.1	3.2	3.5	3.7	4.	
	8H	5.0	5.1	5.5	5.6	6.1	5.1	5.3	5.6	5.7	6.:	
ariation of th	he observe	r position	for the lun	ninaire dist	ances S							
S = 1.0H +0.9 / -0.3				+1.3 / -0.4								
S = 1.5H		+1.9 / -0.6				+2.7 / -0.7						
S = 2.0H		+3.1 / -0.8				+4.2 / -1.0						
Standard table												
Correction												

