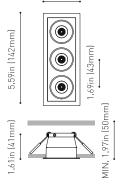
BLACK FOSTER





DIMENSIONS

2.20in (56mm)



Reference
Color
Category
Туре
Gross luminous flux
Color temperature
Chromatic stability
Color Rendering Index
Power

Lighting efficiency
Delivered luminous flux
Light beam angle

Driver Power values of the system Dimming

Environmental location
Weight
Packaged weight
Packaging dimensions
Materials

PRODUCT	
BLACK FOSTER REC 3 UL FLOOD 3500K N	
U3193013N	
Matt black	
CEILING RECESSED	

LIGHT SOURCE

Name

Current

LED lifespan

LED
Depending on Mounting Accessories Lm
3500 K
MacAdam Step 3
CRI>90
Depending on Mounting Accessories W
Depending on Mounting Accessories mA
L90B10>102.000h

LIGHTING FIXTURE | PHOTOMETRIC DATA

92%	
0 Lm	
38°	

LIGHTING FIXTURE | ELECTRICAL DATA

Requires remote driver	
W	
Depending on Mounting Accessories	

OTHER DATA

DAMP 0.45 lb | 205 gr 0.61 lb | 275 gr

6.97x4.09x2.17 in | 177x104x55 mm

Aluminium / Acrylonitrile Butadiene Styrene



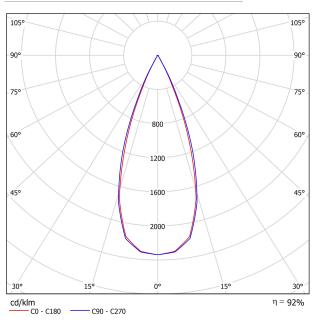


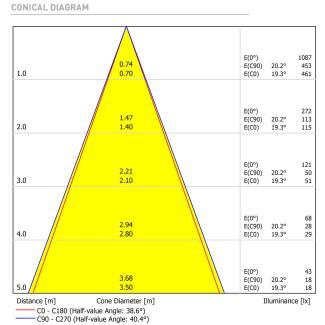
Black Foster is the product that transfers the claimed effect " The Invisible Black" to a recessed-isolated lineal luminary; also available in trimless version. If we take a closer view to the recessed model, its bezel is so thin than when lighted up, it is unperceived; offering an aesthetic of "visual trimless". Black Foster stands out for its refinement, its visual comfort and for almost completely hide the source of light from the human eye range.





POLAR DIAGRAM





UGR

Ceiling		70	70	50	50	30	70	70	50	50	30	
Walls		50	30	50	30	30	50	30	50	30	30	
Floor		20	20	20	20	20	20	20	20	20	20	
Room S	iize	Vie	Viewing direction at right angles					Viewing direction parallel				
X	Y		to lamp axis					to lamp axis				
2H	2H	-4.6	-3.9	-4.3	-3.7	-3.5	-0.8	-0.2	-0.6	0.0	0.2	
	3H	-3.7	-3.1	-3.4	-2.9	-2.7	-0.4	0.1	-0.2	0.4	0.6	
	4H	-2.4	-1.9	-2.1	-1.6	-1.4	0.3	0.9	0.6	1.1	1.4	
	6H	-0.2	0.3	0.1	0.5	0.8	2.0	2.5	2.3	2.8	3.1	
	8H	1.2	1.7	1.5	2.0	2.3	3.2	3.7	3.5	4.0	4.3	
	12H	2.9	3.4	3.3	3.7	4.0	4.7	5.2	5.1	5.5	5.8	
4H	2H	-4.5	-3.9	-4.2	-3.7	-3.4	-0.9	-0.4	-0.6	-0.1	0.1	
	3H	-3.1	-2.6	-2.8	-2.3	-2.0	-0.3	0.2	0.1	0.5	0.8	
	4H	-1.4	-1.0	-1.0	-0.7	-0.3	0.9	1.3	1.2	1.6	1.9	
	6H	1.3	1.6	1.7	2.0	2.3	3.1	3.4	3.5	3.8	4.1	
	8H	2.9	3.2	3.3	3.6	4.0	4.6	4.9	5.0	5.2	5.6	
	12H	4.8	5.0	5.2	5.4	5.9	6.4	6.6	6.8	7.0	7.4	
8H	4H	-0.5	-0.2	-0.1	0.2	0.6	1.3	1.6	1.8	2.0	2.4	
	6H	2.5	2.7	3.0	3.2	3.6	3.9	4.2	4.4	4.6	5.0	
	8H	4.4	4.5	4.8	5.0	5.4	5.7	5.9	6.1	6.3	6.8	
	12H	6.4	6.6	6.9	7.0	7.5	7.7	7.9	8.2	8.3	8.8	
12H	4H	-0.1	0.2	0.4	0.6	1.0	1.5	1.8	2.0	2.2	2.6	
	6H	3.0	3.2	3.5	3.6	4.1	4.3	4.4	4.7	4.9	5.3	
	8H	5.0	5.1	5.4	5.6	6.1	6.1	6.2	6.6	6.7	7.2	
ariation of th	ne observe	r position	for the lun	ninaire dist	ances S							
S = 1.0H		+0.7 / -0.3				+1.3 / -0.4						
S = 1.5H		+1.4 / -0.5				+2.7 / -0.7						
S = 2.0H		+2.4 / -0.8				+4.2 / -1.0						
Standard Correct Summa	ion											