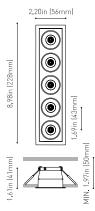




DIMENSIONS



Name	BLACK FOSTER REC 5 UL FLOOD 3500K N					
Reference	U3194013N Matt black					
Color						
Category	CEILING RECESSED					
	LIGHT SOURCE					
Туре	LED					
Gross luminous flux	Depending on Mounting Accessories Lm					
Color temperature	3500 K					
Chromatic stability	MacAdam Step 3					
Color Rendering Index	CRI>90					
Power	Depending on Mounting Accessories W					
Current	Depending on Mounting Accessories mA					
LED lifespan	L90B10>102.000h					
Lighting efficiency	LIGHTING FIXTURE PHOTOMETRIC DATA 92%					
Delivered luminous flux	0 Lm					
Light beam angle	38°					
	LIGHTING FIXTURE ELECTRICAL DATA					
Driver	Requires remote driver					
Power values of the system	W					
Dimming	Depending on Mounting Accessories					
	OTHER DATA					
Environmental location	DAMP					
Weight Packaged weight	0.75 lb 340 gr					
Packaged weight	0.04 lb 1.425 gr					
Packaging dimensions	0.96 lb 435 gr					
Packaging dimensions Materials	0.96 lb 435 gr 10.35x4.09x2.17 in 263x104x55 mm Aluminium / Acrylonitrile Butadiene Styrene					

PRODUCT

AWARDS



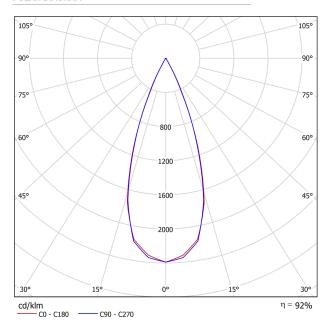


Black Foster is the product that transfers the claimed effect "The Invisible Black" to a recessed-isolated lineal luminary; also available in trimless version. If we take a closer view to the recessed model, its bezel is so thin than when lighted up, it is unperceived; offering an aesthetic of "visual trimless". Black Foster stands out for its refinement, its visual comfort and for almost completely hide the source of light from the human eye range.

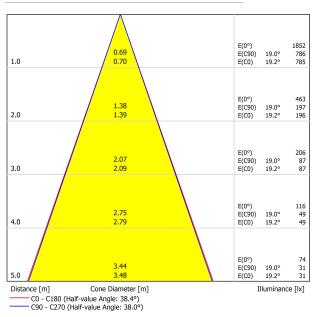




POLAR DIAGRAM



CONICAL DIAGRAM



UGR

	varuati			ng to l							
ρ Ceiling		70	70	50	50	30	70	70	50	50	30
ρ Walls		50	30	50	30	30	50	30	50	30	30
ρ Floor 20		20	20	20	20	20	20	20	20	20	
Room Size		Viewing direction at right angles				Viewing direction parallel					
X Y		to lamp axis				to lamp axis					
2H	2H	-3.1	-2.4	-2.8	-2.2	-2.0	-1.2	-0.6	-1.0	-0.4	-0.2
	3H	-2.6	-2.0	-2.3	-1.8	-1.5	-0.9	-0.3	-0.6	-0.1	0.1
	4H	-1.6	-1.1	-1.3	-0.8	-0.6	-0.2	0.4	0.1	0.6	0.9
	6H	0.3	0.8	0.6	1.1	1.4	1.3	1.8	1.6	2.1	2.3
	8H	1.6	2.1	2.0	2.4	2.7	2.4	2.9	2.7	3.2	3.5
4H	12H	3.3	3.8	3.6	4.1	4.4	3.9	4.4	4.3	4.7	5.0
	2H	-3.1	-2.5	-2.8	-2.3	-2.0	-1.3	-0.8	-1.0	-0.5	-0.3
	3H	-2.1	-1.7	-1.8	-1.4	-1.1	-0.7	-0.2	-0.4	0.1	0.4
	4H	-0.7	-0.3	-0.3	0.1	0.4	0.5	0.9	0.9	1.2	1.6
	6H	1.8	2.1	2.2	2.5	2.8	2.5	2.8	2.9	3.2	3.6
	8H	3.3	3.6	3.8	4.0	4.4	3.9	4.2	4.3	4.5	4.9
	12H	5.2	5.4	5.6	5.8	6.3	5.7	5.9	6.1	6.3	6.7
8H	4H	0.3	0.6	0.7	1.0	1.4	1.2	1.5	1.6	1.8	2.2
	6H	3.1	3.3	3.6	3.8	4.2	3.6	3.8	4.1	4.3	4.7
	8H	4.9	5.1	5.4	5.5	6.0	5.3	5.4	5.7	5.9	6.4
	12H	6.9	7.1	7.4	7.5	8.0	7.3	7.4	7.8	7.9	8.4
12H	4H	0.6	0.9	1.1	1.3	1.7	1.4	1.7	1.9	2.1	2.5
	6H	3.6	3.8	4.1	4.3	4.7	4.1	4.2	4.5	4.7	5.2
	8H	5.5	5.7	6.0	6.1	6.6	5.9	6.0	6.3	6.5	7.0
Variation of t	he observe	r position	for the lun	ninaire dist	ances S						
S = 1.0H			+0.9 / -0.3			+1.3 / -0.4					
S = 1.5H			+1.9 / -0.6			+2.7 / -0.7					
S = 2.0H			+3.1 / -0.8			+4.2 / -1.0					
Standard Correct Summa	tion										

