

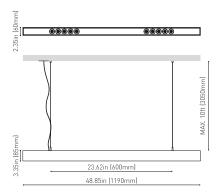
BLACK FOSTER SUSP 1200 UL SPOT 2700K WT

LIGHTING FIXTURE | PHOTOMETRIC DATA

LIGHTING FIXTURE | ELECTRICAL DATA



DIMENSIONS



| Α | W | Al | RD | S |
|---|---|----|----|---|





| Name |
|-----------|
| Reference |
| Colo |
| Categor |
| |

| | LIGHT SOURCE |
|-----------------------|-----------------|
| Туре | LED |
| Gross luminous flux | 1900 Lm |
| Color temperature | 2700 K |
| Chromatic stability | MacAdam Step 3 |
| Color Rendering Index | CRI>90 |
| Power | 21 W |
| Current | 700 mA |
| Efficacy | 90 Lm/W |
| LED lifespan | L80B10 >60.000h |

PRODUCT

U3211110WT
Textured white
SUSPENSION

| Lighting efficiency | 90% |
|-------------------------|---------|
| Delivered luminous flux | 1710 Lm |
| Light beam angle | 19° |
| | |

| Driver | Included: ERP-PSB series or similar |
|----------------------------|--|
| Power values of the system | 24,00 W |
| Frequency | 50/60 Hz |
| Dimming | 0-10V / TRIAC/ELV dimming only at 120V |

| | OTHER DATA |
|------------------------------|---|
| Environmental location | DAMP |
| Junction box cover | Included. For octogonal Junction box |
| Junction box cover color | Textured white. Other finishing, please consult |
| ction box cover measurements | Ø5.51 ın Ø140 mm |
| Cord Length | MAX. 3.05 m |
| Fast adjustment tensioner | Yes |
| Weight | 7.18 lb 3255 gr |
| Packaged weight | 9.85 lb 4470 gr |
| Packaging dimensions | Ø6.10x50.00 in Ø155x1270 mm |
| Materials | Aluminium - Acrylonitrile Butadiene Styrene - Polycarbonate |

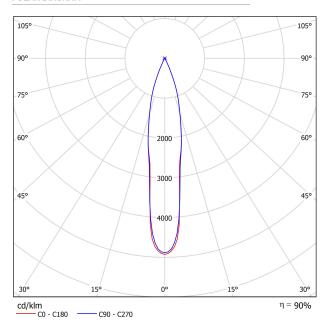


Black Foster Suspension is the product that transfers the claimed effect "The Invisible Black" to a linear suspended system. It is composed by a series of modules which combine light emisions with dark segments. Nevertheless, wether if it is On or Off, Black Foster always preserves the aesthetic of a perfect dark line.

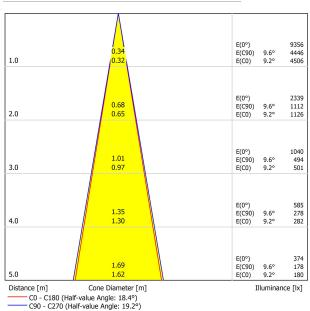




POLAR DIAGRAM



CONICAL DIAGRAM



UGR

| Glare E | valuat | ion Ac | cordi | ng to l | JGR | | | | | | |
|------------------|-----------------------------------|---|---|---|--|--|--|--|--|--|---|
| ρ Ceiling | | 70 | 70 | 50 | 50 | 30 | 70 | 70 | 50 | 50 | 30 |
| ρ Walls | | 50 | 50 30 50 30 30 | | | | 50 | 30 | 50 | 30 | 30 |
| ρ Floor | | 20 | 20 | 20 | 20 | 20 | 20 | 20 | 20 | 20 | 20 |
| Room Size X Y | | Viewing direction at right angles to lamp axis | | | | Viewing direction parallel to lamp axis | | | | | |
| 2H | 2H 3H 4H 6H 8H 12H | -1.4 2.1 4.0 6.3 7.4 8.8 | -0.7 2.7 4.6 6.8 7.9 9.3 | -1.2 2.4 4.3 6.6 7.8 9.2 | -0.6 2.9 4.9 7.1 8.2 9.6 | -0.4 3.2 5.1 7.4 8.5 9.9 | -0.6 3.3 5.2 7.5 8.7 10.1 | 0.1 3.9 5.8 8.0 9.2 10.6 | -0.3 3.6 5.5 7.8 9.0 10.5 | 0.3 4.2 6.0 8.3 9.5 10.9 | 0.5 4.4 6.3 8.5 9.8 11.2 |
| 4H | 2H 3H 4H 6H 8H 12H | -0.0 3.7 5.8 8.1 9.3 10.7 | 0.5 4.2 6.2 8.4 9.6 11.0 | 0.3 4.0 6.1 8.5 9.7 11.2 | 0.8 4.5 6.5 8.8 10.0 11.4 | 1.0 4.8 6.9 9.1 10.4 11.8 | 0.5 4.5 6.6 9.0 10.3 11.9 | 1.1 5.0 7.0 9.3 10.6 12.2 | 0.8 4.9 6.9 9.4 10.8 12.3 | 1.3 5.3 7.3 9.7 11.0 12.6 | 1.6 5.6 7.7 10.1 11.4 13.0 |
| 8Н | 4H 6H 8H 12H | 6.7 9.2 10.6 12.2 | 7.0 9.4 10.8 12.4 | 7.1 9.6 11.1 12.7 | 7.4 9.8 11.2 12.9 | 7.8 10.3 11.7 13.4 | 7.3 10.0 11.5 13.2 | 7.7 10.2 11.7 13.4 | 7.8 10.4 12.0 13.7 | 8.0 10.6 12.1 13.9 | 8.4 11.1 12.6 14.4 |
| 12H | 4H 6H 8H | 7.0 9.6 11.1 | 7.3 9.7 11.3 | 7.4 10.0 11.6 | 7.7 10.2 11.7 | 8.1 10.7 12.2 | 7.5 10.2 11.9 | 7.8 10.4 12.0 | 8.0 10.7 12.4 | 8.2 10.9 12.5 | 8.6 11.3 13.0 |
| Variation of the | ne observe | r position | for the lun | ninaire dist | ances S | | | | | | |
| S = 1. | S = 1.0H | | | +0.2 / -0.1 +0.3 / -0.3 +0.5 / -0.5 | | | | | | | |
| Correct | andard table Correction Summand | | | | | | | | | | |
| Corrected Gla | re Indices | referring t | o 1900lm | Total Lumi | nous Flux | | | | | | |

